

एक नवरत्न कम्पनी

A Navratna Company

पंजीकृत कार्यालय : इंजीनियर्स इंडिया भवन, 1, भीकाएजी कामा प्लेस, नई दिल्ली-110 066 भारत Regd. Office: Engineers India Bhawan, 1, Bhikaiji Cama Place, New Delhi-110 066 INDIA

ईमेल/e-mail: company.secretary@eil.co.in, दूरभाष /Phone: 011-26762855/2580

कंपनी सचिवालय/ COMPANY SECRETARIAT

सं.सचिव/No. Secy/906/9/10

02.08.2023

| The BSE Limited | The National Stock Exchange of India Limited |
|---------------------------|----------------------------------------------|
| Phiroze Jeejeebhoy Towers | Exchange Plaza, 5th Floor |
| Dalal Street, Fort | Bandra Kurla Complex |
| Mumbai - 400 023 | Bandra (East), Mumbai-400051 |
| Scrip Code-532178 | Symbol-ENGINERSIN |

विषय: निवेशक प्रस्तुति: तिमाही परिणाम Q1-FY 2023-24 परहाइलाइट्स

Sub: Investor Presentation: Highlights on Quarterly Results Q1-FY 2023-24

प्रिय महोदय/महोदया, Dear Sir/Madam,

Pursuant to the provisions of SEBI (Listing Obligations and Disclosure Requirements) Regulations, 2015, the Investor Presentation on highlights of the Financial Results for the quarter ended 30th June, 2023 is enclosed herewith for the purpose of dissemination of information widely to the members.

धन्यवाद/Thanking you,

भवदीय/Very truly yours,

नरेंद्र कुमार/Narendra Kumar अनुपालन अधिकारी/Compliance officer

संलग्नक: यथोक्त/Encl: As above

उत्कृष्टता का आधार - हमारे कर्मी



पंजीकृत कार्यालय / Regd. Office - फोन / Phone : +91-11-26762121 (EPABX) CIN: L74899DL1965GOI004352

सर्व शिक्षा अभियान









Delivering Excellence Through People



Engineers India Limited



Investor Relations

1st Quarter Results: FY 23-24



Contents



Page # **Quarterly Financial Performance** 3 **Quarterly Business Secured and Order Book Annual Performance Summary**





Quarterly Financial Performance



Q1 FY23-24 Performance Summary - Standalone



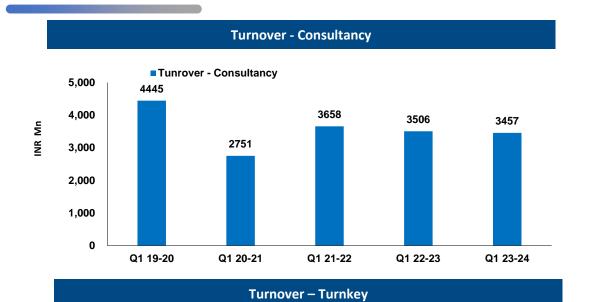
Standalone

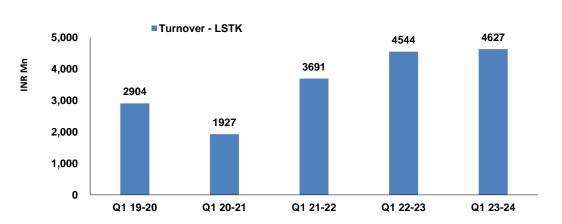
Rs Mn

| TURNOVER | Q1 23-24 | Q1 22-23 | Q2 22-23 | Q3 22-23 | Q4 22-23 |
|------------------------|----------|----------|----------|----------|----------|
| Consultancy – Domestic | 2973.30 | 2,768.90 | 2,773.07 | 3,035.12 | 3,234.67 |
| Consultancy – Overseas | 483.39 | 737.00 | 682.90 | 467.40 | 480.09 |
| Consultancy Total | 3456.69 | 3,505.90 | 3,455.97 | 3,502.52 | 3,714.76 |
| Turnkey | 4626.72 | 4,543.90 | 4,364.16 | 4,803.66 | 4,946.73 |
| Consultancy + Turnkey | 8083.41 | 8,049.80 | 7,820.13 | 8,306.18 | 8,661.49 |
| Other Income | 926.17 | 272.42 | 668.74 | 257.27 | 492.74 |
| Total Income | 9009.58 | 8,322.22 | 8,488.87 | 8,563.45 | 9,154.23 |
| SEGMENT PROFIT | Q1 23-24 | Q1 22-23 | Q2 22-23 | Q3 22-23 | Q4 22-23 |
| Consultancy | 885.00 | 604.64 | 670.14 | 689.83 | 1,866.25 |
| Turnkey | 94.56 | 91.64 | 136.44 | 90.70 | 202.34 |
| Total | 979.56 | 696.27 | 806.58 | 780.53 | 2,068.59 |

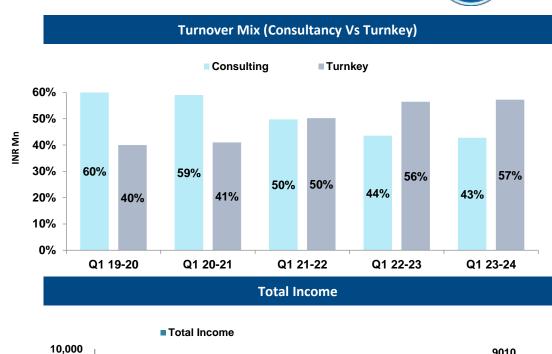
Q1 FY23-24 Quarterly Performance - Standalone

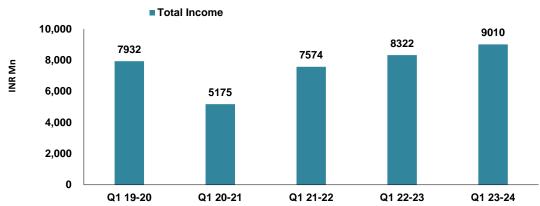






Note: All figures are on standalone basis

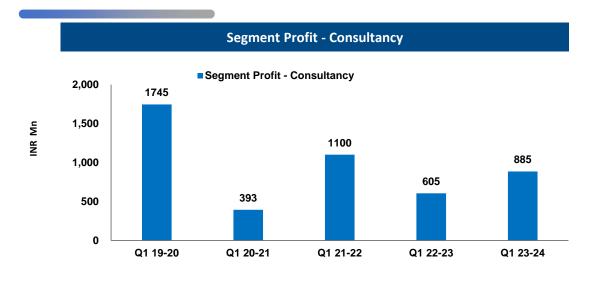


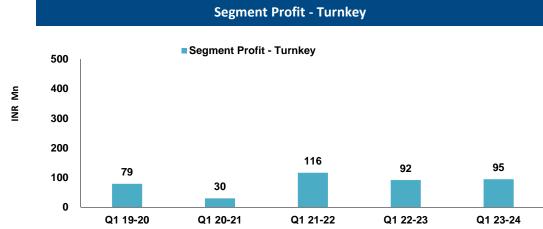


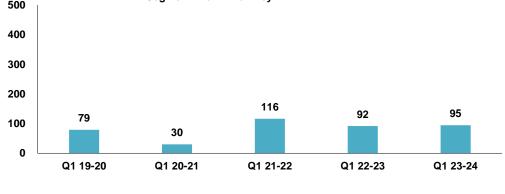
Delivering Excellence Through People

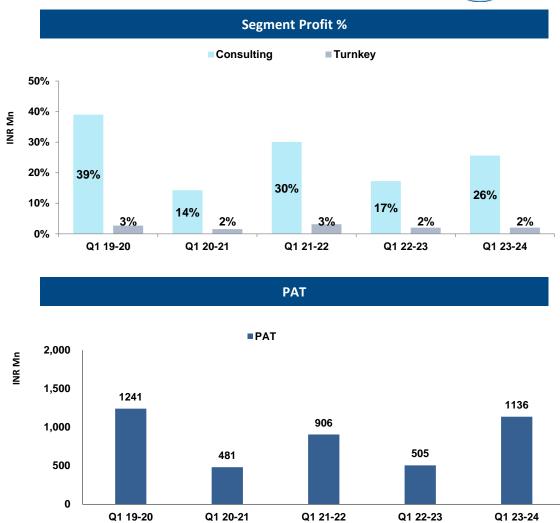
Q1 FY23-24 Quarterly Performance - Standalone





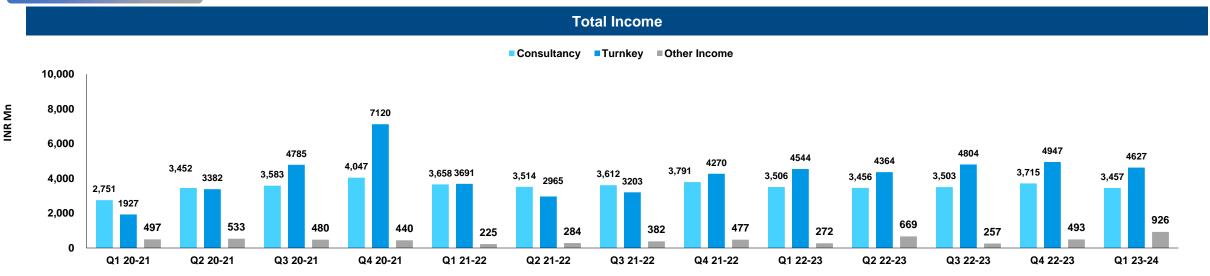




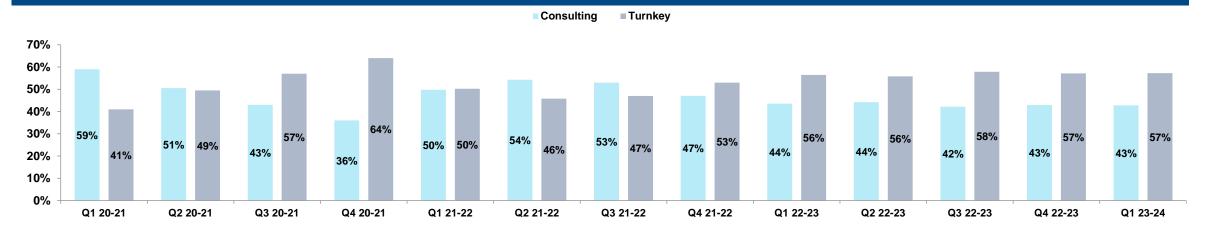


Quarterly Performance Track Record - Standalone



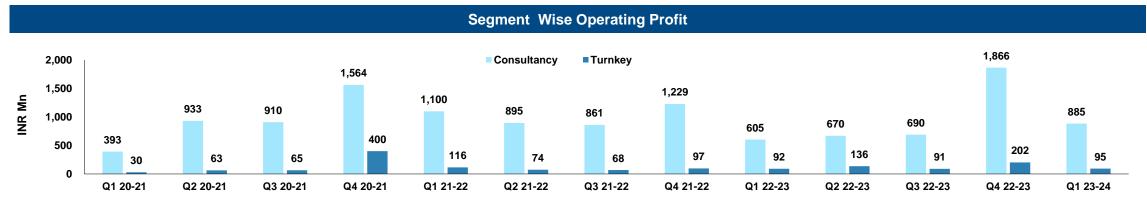


Revenue Mix (Consultancy Vs Turnkey)

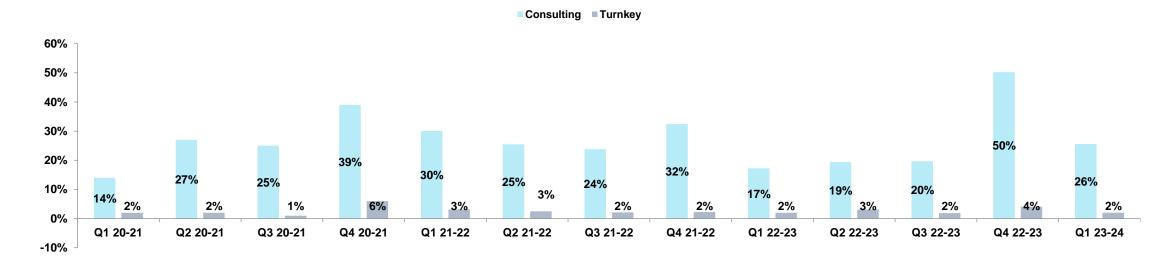


Quarterly Performance Track Record – Standalone





Segment Wise Profit %







Quarterly Business Secured and Order Book

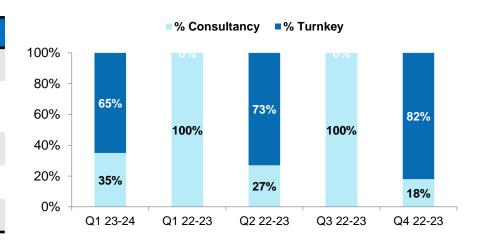


Quarterly Business Secured and Order Book – Standalone



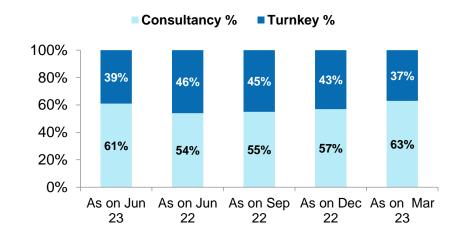
Rs Mn

| Business Secured | Q1 23-24 | Q1 22-23 | Q2 22-23 | Q3 22-23 | Q4 22-23 |
|------------------------|----------|----------|----------|----------|----------|
| Consultancy (domestic) | 1,452 | 2,201 | 817 | 2,261 | 1,198 |
| Consultancy (overseas) | 2,987 | 49 | 94 | 110 | 5,885 |
| Consultancy Total | 4,439 | 2,250 | 911 | 2,371 | 7,083 |
| Turnkey | 8,213 | 0 | 2,494 | -67 | 32,036 |
| Total Business secured | 12,652 | 2,250 | 3,405 | 2,304 | 39,119 |



Rs Mn

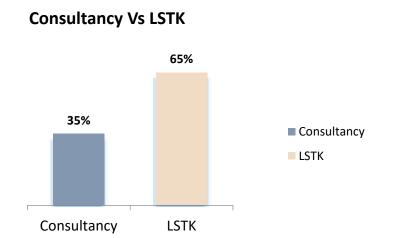
| Order Book | As on Jun 23 | As on Jun 22 | As on Sep 22 | As on Dec 22 | As on Mar 23 |
|------------------|-----------------|-----------------|-----------------|-----------------|-----------------|
| Consultancy | 49,792 | 47,935 | 45,994 | 45,046 | 48296 |
| Turnkey | 31,233 | 40,403 | 38,319 | 33,610 | 28650 |
| Total Order Book | 81,025 | 88,338 | 84,313 | 78,656 | 76946** |
| Consultancy % | 61% | 54% | 55% | 57% | 63% |
| Turnkey % | 39% | 46% | 45% | 43% | 37% |

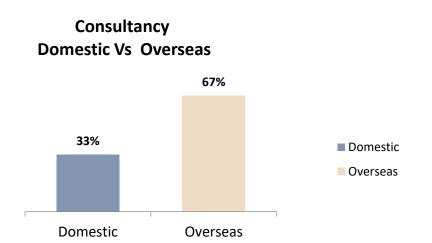


^{**}The total order Book Status as on 31-Mar-2023 is Rs. 90790 Million, considering the impact of Go-ahead letters.

Quarterly Business Secured Break up – Standalone





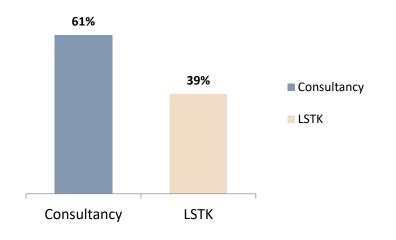


Most of the orders have been secured in the Hydrocarbon sector

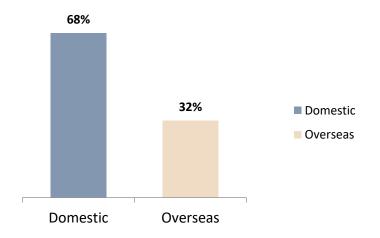
Quarterly Order Book Break up – Standalone



Consultancy Vs LSTK



Consultancy Domestic Vs Overseas



Note : Data on standalone basis

Q1 FY22-23: Salient Orders Secured



| Service Type | Project scope | Client | Contract Value (Rs. Million) | Award Date | Completion Date |
|--------------|--------------------------------------------------------------------------------------------------------------------------------------------------------------|-----------------------------------------------------|---------------------------------|------------|-----------------|
| Domestic | | | | | |
| Consultancy | Consultancy Services for New DRI (Direct Reduced Iron) - 2 Plant at Angul | Jindal Steel and Power (JSPL) | 155 | April 2023 | December 2024 |
| Consultancy | EPCM Services for 50 KTA ISO-Propyl Alcohol (IPA) Plant at Usar | GAIL India Ltd. | 319 | April 2023 | April 2025 |
| Consultancy | Independent Engineer for Development, Construction and Operation of Greenfield International Airport at Bhogapuram, Vizianagaram District, Andhra Pradesh | AP Airport Development Corporation | 193 | April 2023 | April 2026 |
| Consultancy | PMC Services for Haryana Horticulture Marketing (Change Order) | Haryana Intl. Horticultural Marketing Corp. (HIHMC) | 151 | May 2023 | May 2025 |
| LSTK-OBE | Upgrading of The Institute of Petroleum Safety, Health and Environment Management (IPSHEM) to World-Class Facility" at Goa, on EPC reimbursable basis | Oil and Natural Gas Corporation (ONGC) | 3255 | April 2023 | June 2024 |
| Overseas | | | | | |
| Consultancy | CED FWA T.2: Brown Field EWRs - PMRs for LZ and DAS, UAE (under Framework Agreement) (PMRs - Plant Modification Requests) (EWRs - Engineering Work Requests) | ADNOC Offshore | 315 | April 2023 | February 2024 |
| Consultancy | EPCM Services for Green-field 4000 TPD Urea and 2300 TPD Ammonia Complex in Nigeria (Change Order) | Stanch Fertilizer FZE | 1610 | May 2023 | December 2026 |
| Consultancy | FEED for SARB Produced Water treatment value, UAE (under Framework Agreement) | ADNOC Offshore | 129 | May 2023 | May 2024 |
| Consultancy | FEED for 6 MTPA LNG Production, storage and shipping plant in Sabetta, Russia | NIPIGAS JSC | 544 | June 2023 | February 2024 |
| Consultancy | PMC Services for EPC-1(LNG Storage) & EPC-3 (Utilities & BOP) Packages of LNG Terminal, Nigeria | Padah LNG | 349 | June 2023 | June 2026 |
| | | | | | |





Annual Performance Summary



Annual Performance Summary – Standalone



Rs Mn

| TURNOVER | 2022-23 | 2021-22 | 2020-21 | 2019-20 | 2018-19 |
|-----------------------|---------|---------|---------|---------|---------|
| Consultancy | 14,179 | 14,575 | 13,833 | 15,653 | 13,494 |
| Turnkey | 18,659 | 14,129 | 17,214 | 16,377 | 10,949 |
| Consultancy + Turnkey | 32,838 | 28,704 | 31,047 | 32,030 | 24,443 |
| Other Income | 1,691 | 1,367 | 1,949 | 2,580 | 2,251 |
| Total Income | 34,529 | 30,071 | 32,996 | 34,611 | 26,694 |

| SEGMENT PROFITS | 2022-23 | 2021-22 | 2020-21 | 2019-20 | 2018-19 |
|-----------------|---------|---------|---------|---------|---------|
| Consultancy | 3,831 | 4,085 | 3,799 | 4,989 | 3,894 |
| Turnkey | 521 | 356 | 558 | 655 | 628 |
| Consultancy % | 27% | 28% | 27% | 32% | 29% |
| Turnkey % | 3% | 3% | 3% | 4% | 6% |

| PAT | 2022-23 | 2021-22 | 2020-21 | 2019-20 | 2018-19 |
|-------|---------|---------|---------|---------|---------|
| PAT | 3,422 | 3,444 | 2,595 | 4,302 | 3,701 |
| PAT % | 10% | 12% | 8% | 13% | 15% |

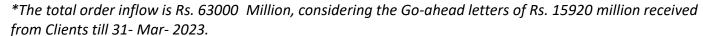
Note: All figures are on standalone basis and rounded off to nearest digit

Business Secured and Order Book – Standalone



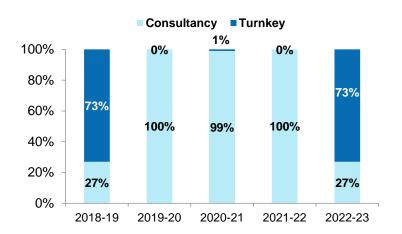
| Business Secured | FY 22-23 | FY 21-22 | FY 20-21 | FY 19-20 | FY 18-19 |
|-------------------------|----------|----------|----------|----------|----------|
| Consultancy (domestic) | 6,477 | 16,515 | 14,550 | 8,119 | 14,942 |
| Consultancy (overseas) | 6,138 | 356 | 1,011 | 8,053 | 911 |
| Consultancy Total | 12,615 | 16,871 | 15,562 | 16,172 | 15,853 |
| Turnkey | 34,463 | 0 | 130 | 0 | 43,052 |
| Total Business secured | 47,078* | 16,871 | 15,692 | 16,172 | 58,905 |

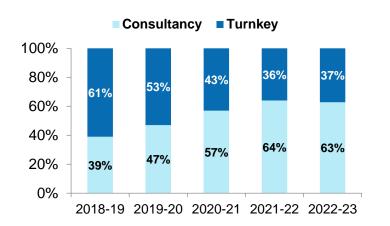
| Order Book | March 23 | March 22 | March 21 | March 20 | March 19 |
|------------------|----------|----------|----------|----------|----------|
| Consultancy | 48296 | 48,983 | 45,816 | 44,561 | 43,124 |
| Turnkey | 28650 | 27,566 | 34,003 | 50,993 | 68,763 |
| Total Order Book | 76946** | 76,549 | 79,819 | 95,554 | 1,11,887 |
| Consultancy % | 63% | 64% | 57% | 47% | 39% |
| Turnkey % | 37% | 36% | 43% | 53% | 61% |



^{**}The total order Book Status as on 31-Mar-2023 is Rs. 90790 Million, considering the impact of Go-ahead letters.

Note: Data on unconsolidated basis





Capital Investments – as on Q1 FY23-24



| Description | Investment 1 | Invest | ment 2 | Investment 3 | Investment 4 |
|-----------------------------------------------|------------------------------------------------------------------------------------------------------|-----------------------------------------------------------------|-----------------------------------------------------------------|--------------------------------------------------------------------|-------------------------------------------------------------------|
| Name | Ramagundam Fertilizer | NELP IX : Two U | Jpstream Assets | Minority stake in | LLC-BEO (Bharat |
| | Project | (CB-ONN-2010 / 8) | CB-ONN-2010 / 11 | Numaligarh Refinery Ltd. | Energy Office) |
| Implemen-ting agency | M/s Ramagundam Fertiliser & Chemical Ltd. | M/s Bharat Petro Resources Ltd. (BPRL) | M/s GAIL India Ltd. | - | - |
| JV Partners / Share-holding | NFL - 26%; EIL - 26%; FCIL - 11%; GAIL- 14.3%; Telangana Govt - 11%; HTAS Consortium- 11.7% | BPRL – 25%, GAIL – 25%, EIL – 20%, BFIL – 20%, MIEL – 10% | BPRL – 25%, GAIL – 25%, EIL – 20%, BFIL – 15%, MIEL – 15% | EIL stake 4.37% | Equal participation of 20% by OIL, OVL, GAIL, IOCL & EIL |
| State / Country | Telengana | Gujarat | Gujarat | Assam | Moscow, Russia |
| Size / Capacity / Area | <u>Urea:</u> 3850 MTPD <u>Ammonia:</u> 2200 MTPD | Exploration Acreage 42 Sq. Km. | Exploration Acreage 131 Sq. Km. | 3 MMTPA Refinery (Currently undergoing expansion to 9 MMTPA) | - |
| Approximate project cost/ investment at start | Rs. 6388 Crore | Rs. 300 Crore / USD 50 Million (During Bidding Stage) | | - | USD 500,000/- |
| Total Equity Investment by EIL | Rs. 491 Crores | | | Rs 700 crores (approx) | USD 100,000/- |

Disclaimer



This presentation report is for distribution only under such circumstances as may be permitted by applicable law. It is published solely for information purposes, it does not constitute an advertisement and is not to be construed as a solicitation or an offer to buy or sell any securities or related financial instruments in any jurisdiction. No representation or warranty, either express or implied, is provided in relation to the accuracy, completeness or reliability of the information contained herein, except with respect to information concerning EIL's past performance, its subsidiaries and affiliates, nor is it intended to be a complete statement or summary of the future proposals, strategies and projections referred to in the report. EIL does not undertake that investors will obtain profits, nor will it share with investors any investment profits nor accept any liability for any investment losses. Investments involve risks and investors should exercise prudence in making their investment decisions. The report should not be regarded by recipients as a substitute for the exercise of their own judgment. Past performance is not necessarily a guide to future performance. The value of any investment or income may go down as well as up and you may not get back the full amount invested. Any opinions expressed in this report are subject to change without notice and may differ or be contrary to opinions expressed by other business groups of EIL as a result of using different assumptions and criteria.

This presentation report may contain certain "forward-looking statements". These forward-looking statements generally can be identified by words or phrases such as "aim", "anticipate", "believe", "expect", "estimate", "intend", "objective", "plan", "project", "shall", "will", "will continue", "will pursue" or other words or phrases of similar import. Similarly, statements that describe our strategies, objectives, plans or goals are also forward-looking statements. All forward-looking statements are subject to risks, uncertainties and assumptions about us that could cause actual results to differ materially from those contemplated by the relevant statement. These forward looking statements are based on our current plans and expectations. Actual results may differ materially from those suggested by the forward-looking statements due to risks or uncertainties associated with our expectations with respect to, but not limited to, regulatory changes pertaining to the industries in which we have our businesses and our ability to respond to them, our ability to successfully implement our strategy, our growth and expansion, technological changes, our exposure to market risks, general economic and political conditions which have an impact on our business activities or investments, the monetary and fiscal policies of India, inflation, deflation, unanticipated turbulence in interest rates, foreign exchange rates, equity prices or other rates or prices, the performance of the financial markets in India and globally, changes in Indian laws, regulations and taxes and changes in competition in our industry etc.

EIL reserves the right to alter, modify or otherwise change the presentation without notifying any person of such changes or revision. Neither the author or EIL shall be liable for any direct or indirect damages that may arise due to any act or omission on the part of the user due to any reliance placed or guidance taken from this presentation report. Further, EIL is under no obligation to update or keep current the information contained herein.

The disclosures contained in this presentation report produced by EIL shall be governed by and construed in accordance with laws of India. EIL specifically prohibits the redistribution of this material in whole or in part without the written permission of EIL and EIL accepts no liability whatsoever for the actions of third parties in this respect. Images may depict objects or elements which are protected by third party copyright, trademarks and other intellectual property rights. All rights reserved.

